

# Reference washer extractor Wascator FOM71 CLS

#### Features and benefits

- · Meets IEC and ISO international standards
- Suitable for testing washing effects of detergents and chemicals and for textile quality control
- Suspended drum construction allows a high extraction force.
   No foundation required
- Small space between outer/inner drum for efficient use of water and detergent
- · Dual water control of volume (weight) and level
- Built in scale for precise volume control, accuracy:
  - volume control +/- 0.2 litre/bath
  - level control +/- 0.8 litre/bath
- Equipped with Clarus Control\* a fully programmable electronic timer
- Frequency controlled motor system for flexibility in programming and precise speed
- Test tap for water samples
- Stainless steel drum assembly, front, side and top panel



Images shown are a representation of the product only and variations may occur.

## Main options

- LPM (Laundry Program Manager) PC programming kit in Windows.
   For more information regarding LPM, please refer to the product data sheet for LPM
- Extra program memory cards

Main specifications			Wascator FOM71 CLS
Drum,	volume	litre	61
	diameter	ø mm	520
Extraction, max		rpm	1100
G-factor, m	nax	·	350
Heating	electricity	kW	5.4

Produced according to ISO 9001 and ISO 14001.

Certified with CB certificate for Low Voltage Directive and S-mark according to the Machinery Directive. Protection class IP X4D.



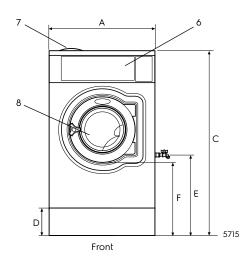
# Function/subsystem

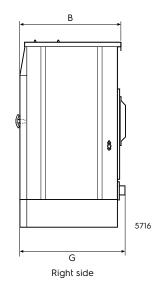
Ambient conditions					
The machine shall be able to function during the same ambient conditions as normal washing machines. The functional values with tolerances will be valid if following ambient conditions are kept					
Voltage Frequency Inlet water Cold Hot	Nominal ±2% Nominal ±2% (15±2) °C Max (60±2) °C				
Water pressure Ambient temperature	(240±50) kPa (20±5) °C				
Inner drum					
Diameter Depth Volume Lifting vanes: Number Height Radius Base width Perforation: Diameter Depth of countersink Total hole area	(520±1) mm (315±1) mm 61 I 3 53 mm 17 mm 65 mm 5 mm 2.5 mm 600 cm <sup>2</sup>				
Material: Stainless steel  Outer drum	2333 (SS 18/8)				
Diameter Sump Material: Stainless steel	554 mm ~ (1300±25) ml 2333 (SS 18/8)				
Door opening					
Opening diameter	310 mm				
Cabinet					
Stainless steel	2333 (SS 18/8)				
Drum speed					
Washing speed: Programmable Extraction: Programmable	(20 - 59±1) RPM (200 - 1100±20) RPM				
Reversing rythm					
Programmable	(0 – 250±0.1) = sec. (Tolerance area refers to timer intervals)				
Water level					
Weight sensing Repeatability Stepsize Dosing accuracy weight control Level sensing: Repeatability Stepsize Dosing accuracy level control	±0.1kg/bath 0.05kg ±0.2kg/bath ±5 mm 3 mm ±0.8litre/bath				
Thermostat					
Continuos variable in each wash sequence Selectable interval Programming steps Switch off temperature accuracy in Interval 30-97 °C Interval switch off temperature – switch on temperature	Yes (4-97) °C 1 °C ±1 °C 4 °C				

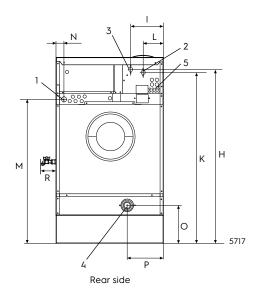


Electrical connections	Wascator FOM71 CLS	
Heating Voltage		
EI. 230V 3AC 50 Hz 400-415V 3N AC 50 415V 3N AC 50 Hz	kW(A) Hz kW(A) kW(A)	5.7(16) 5.7(10) 5.7(10)
Water and steam connection		
Water valves Water pressure Capacity at 300 kPa Drain valve Draining capacity Liquid detergent supplies		20 150-400 20 50/75 150 4
Floor requirements		
Frequency of the dynamic force Floor load at max extraction	ce Hz kN	18.3 1.6 ± 0.5
Sound levels		
Sound pressure level*	dB(A)	71
Shipping data		
Weight Shipping volume	net, kg crated, kg m³	195 260 0.89
Accessories		
Hose connection kit for water		x
Dimensions in mm		
A Width B Depth C Height D E F G H I K L M N O P R		720 690 1315 200 750 555 720 1230 220 1010 135 825 45 300 240 135
<ol> <li>Electrical connection</li> <li>Cold water</li> <li>Hot water</li> <li>Drain</li> <li>Liquid supply connections</li> </ol>		Control panel Detergent compartment Door opening ø 310 mm

<sup>\*</sup> A-weighted emmission sound pressure level at workingstations.







Detergent compartment	
Number of compartments Number of programmable liquid detergents	4 4
Wash programs	
Fully programmable wash programs Memory cards for IEC 60456, ISO 6330, M&S and other can be ordered separately	Clarus IEC 60456
Memory cards	Product number/Part number
Kit consisting of 5 empty memory cards: ISO6330/1984 (locked card) ISO6330/2000 (locked card) ISO6330/2000 (open card) ISO6330/2012 (locked card) ISO6330/2012 (open card) ISC6330/2012 (open card) IEC 60456 Ed 4 (locked card) IEC 60456 Ed 5 / EN60456: 2016 (locked card) IEC 60456 Ed 5 / EN60456: 2016 (open card) IEC 60456 Ed	988 8022-40 988 9162-20 988 9162-21 988 9162-22 988 9162-23 988 9162-55 988 9162-56 988 9162-25 988 9162-26 988 9162-26 988 9162-29 988 9162-45 988 9162-45 988 9162-47 988 9162-47 988 9162-47 988 9162-59 988 9162-47 988 9162-98 438 9537-69 438 9537-70 438 9537-70 438 9537-73 438 9537-73
Approvals	
The machine shall have same approvals as normal washing machines	CE, cETLus
Special equipment	
Manual tap for sampling of bath water on right side: Connection for temperature recording sensor in rear gable: Possibility to connect lint trap: Memory card with copy safe programs for M&S and (IEC; ISO): Procedure for calibration of the machine according to ISO 9000 rules:	Yes Yes Yes Yes
Possibility to take out test pieces from wash bath during the wash: Analog output from load cells to data acquisition	Yes



### Pre- programmed wash programs

The Clarus Control in the Wascator FOM71 CLS contains 9 pre- programmed "wash programs". They are not real wash programs but are mainly designated for checking purposes. The stored programs are:

Yes

Place	Name	Content
991	Start-up Programme	Flushes the machine with water. Shall be used if the machine has been idle for more than 2 hours.
992	Level check	Checking of the level. With ruler inside the machine fills to 100 mm, 130 mm, 160 mm, and 200 mm.
993	Weight check	Machine fills water to 18kg and to 26kg.
994	Temperature check	Check of the temperatures at 25°C, 40°C, 60°C and 90°C 2 minutes at each temperature.
995	Extraction	500 RPM 1 min.
996	Extraction	500 RPM 5 min.
997	Extraction	775 RPM 2 min.
998	Extraction	950 RPM 4 min.
999	Extraction	1100 RPM 5 min.

<sup>\*</sup> Approval from Marks & Spencer required.